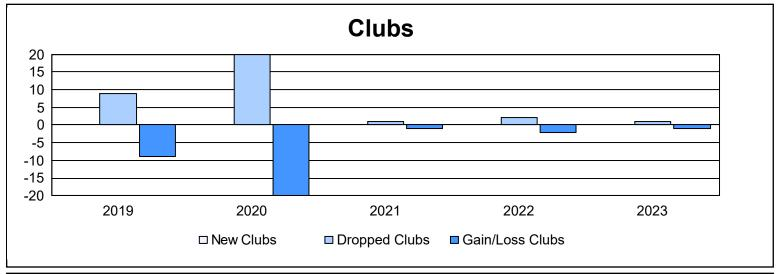
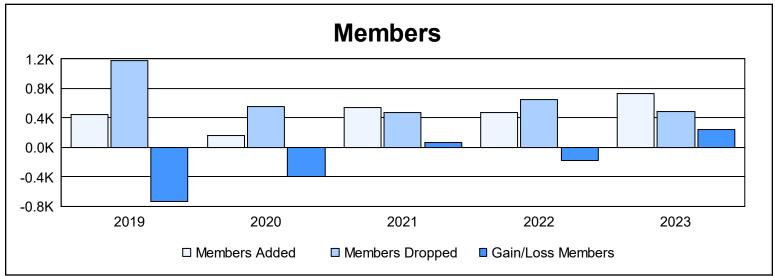
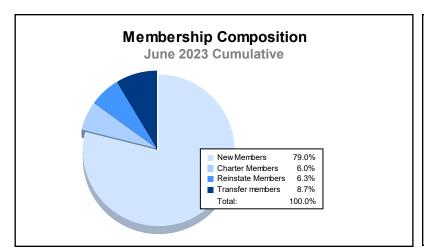
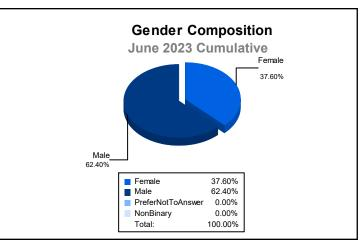
District 382 As of June 2023 Cumulative

Year	New Clubs	Dropped Clubs	Gain/ Loss Clubs	New Members	Charter Members	Reinstate Members	Transfer Members	Total Member Added	Total Members Dropped	Gain/ Loss Members
2018-2019	0	9	-9	209	124	66	46	445	1,173	-728
2019-2020	0	20	-20	3	56	77	24	160	561	-401
2020-2021	0	1	-1	347	56	115	22	540	472	68
2021-2022	0	2	-2	315	59	53	47	474	648	-174
2022-2023	0	1	-1	579	44	46	64	733	486	247
Average	0	7	-7	291	68	71	41	470	668	-198









MBR0065 Page 2 of 2 5/10/2024 0:27:58PM